


# Animal Services Advisory Board, Director's Report SERVICES FY 24, Quarter 4



# Animal Intake

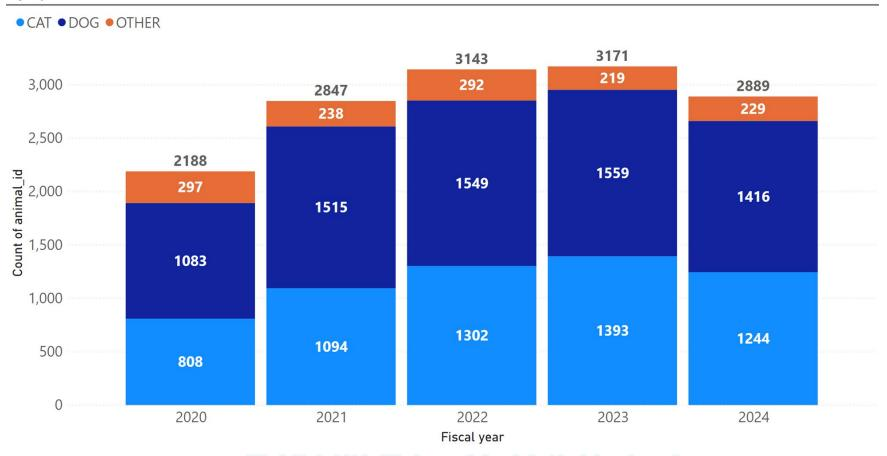


# All Animals Impounded, Qtr 4



### All Animals Impounded - Quarter 4

By Species - Fiscal Year



# **Animal Intake by Species**



## All Animals Impounded - Quarter 4

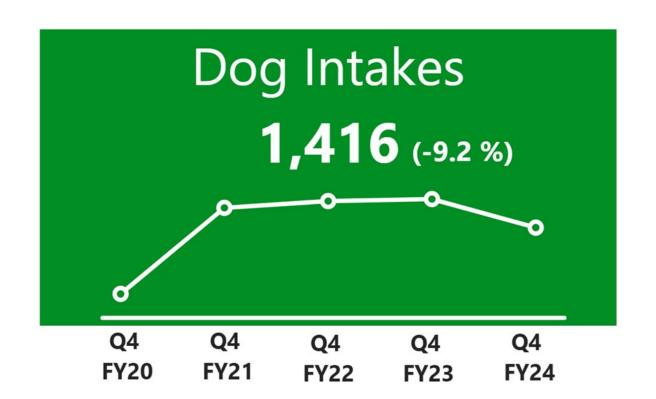
By intake type - Fiscal Year

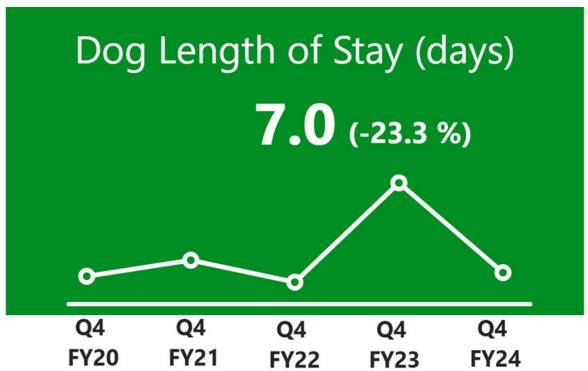
Fiscal year ▼	CAT	DOG	OTHER	Total
2024	1,244	1,416	229	2,889
2023	1,393	1,559	219	3,171
2022	1,302	1,549	292	3,143
2021	1,094	1,515	238	2,847
2020	808	1,083	297	2,188

### YOY % Change in Animal Intakes - Quarter 4

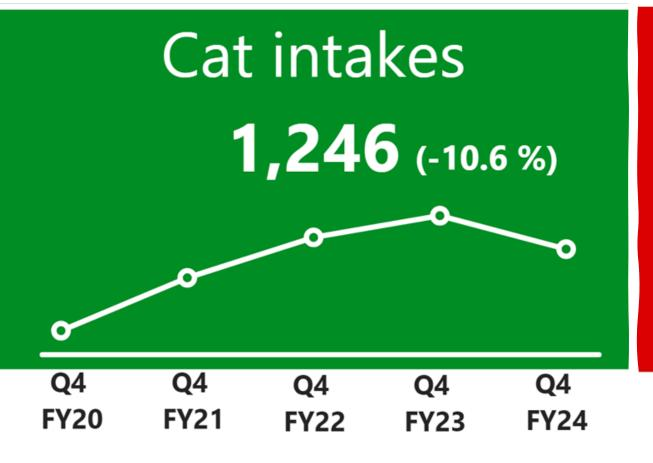
By Intake Type - Fiscal Year

Fiscal year ▼	CAT	DOG	OTHER
2024	-8%	-11%	3%
2023	22%	18%	-22%
2022	4%	-7%	18%
2021	34%	35%	-17%
2020	-37%	-38%	-34%





# Length of Shelter Stay-Dogs





Length of Shelter Stay-Cats



Animal
Impounds
with
Microchips

## All Animals Impounded - Quarter 4

Microchip Status - Fiscal Year

	CAT			DOG		
Fiscal year	Total Intakes	# with chip	% with chip	Total Intakes	# with chip	% with chip
2024	1,244	139	11%	1,416	665	47%
2023	1,393	122	9%	1,559	783	50%
2022	1,302	127	10%	1,549	795	51%
2021	1,094	127	12%	1,515	708	47%
2020	808	101	13%	1,083	583	54%

7/16/2024



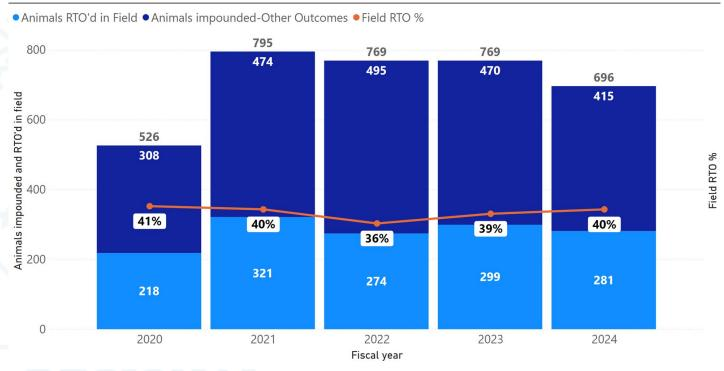
**Animal Outcomes** 



# Animal Reunifications in Field

### All Animals Impounded & RTO'd in Field - Quarter 4

Field RTO Outcomes - Fiscal year

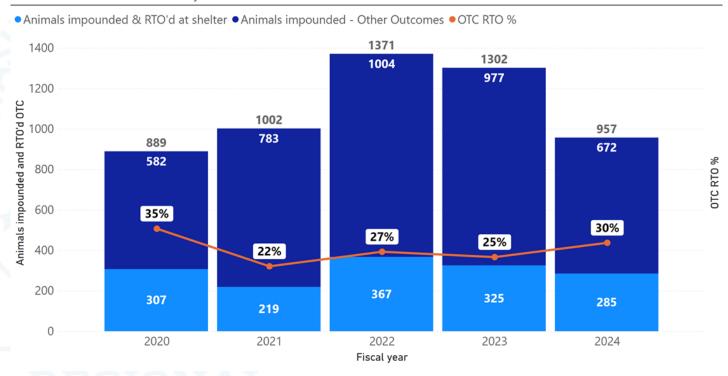




# Animal Reunifications in Shelter

### All Animals impounded and RTO'd at shelter - Quarter 4

Shelter RTO Outcomes - Fiscal year



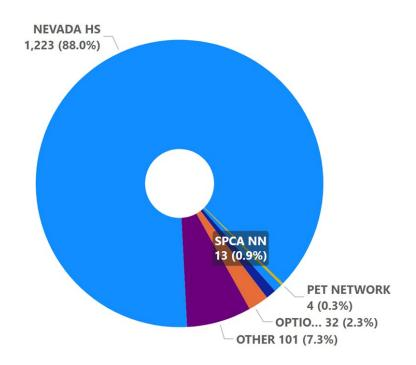
## **Animal Transfers to Rescue Partners**



All Animals Transferred - Q4 Fiscal Year 2024

Out of all animals transferred

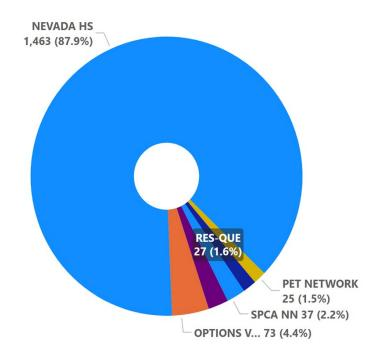
● PET NETWORK ● SPCA NN ● RES-QUE ● OPTIONS VET ● OTHER ● NEVADA HS



### All Animals Transferred - Q4 Fiscal Year 2023

Out of all animals transferred

● PET NETWORK ● RES-QUE ● SPCA NN ● OTHER ● OPTIONS VET ● NEVADA HS



# **Euthanasia Reasons**



			•	,
Futha	nacia	rascane.	- Quarter 4	/.
Lulia	IIasia	i casolis .	- Wuaitei 4	-

Euthanasias - Fiscal Year

Euth Outcomes	2024	2023
CAT		
EUTHANIZED	34	16
MED SEVERE	27	6
MEDICAL	7	10
Total	34	16

### Euthanasia reasons - Quarter 4

Euthanasias - Fiscal Year

<b>Euth outcomes</b>	2024	2023
DOG		
<b>EUTHANIZED</b>	46	66
ADL TEST	5	1
ANIML AGGR	6	12
BEHAVIOR	1	
BITE	1	
<b>HUMN AGGR</b>	23	41
MED SEVERE	4	4
MEDICAL	2	
OWNER REQ	4	8
Total	46	66

# **Field Services**

REGIONAL ANIMAL SERVICES

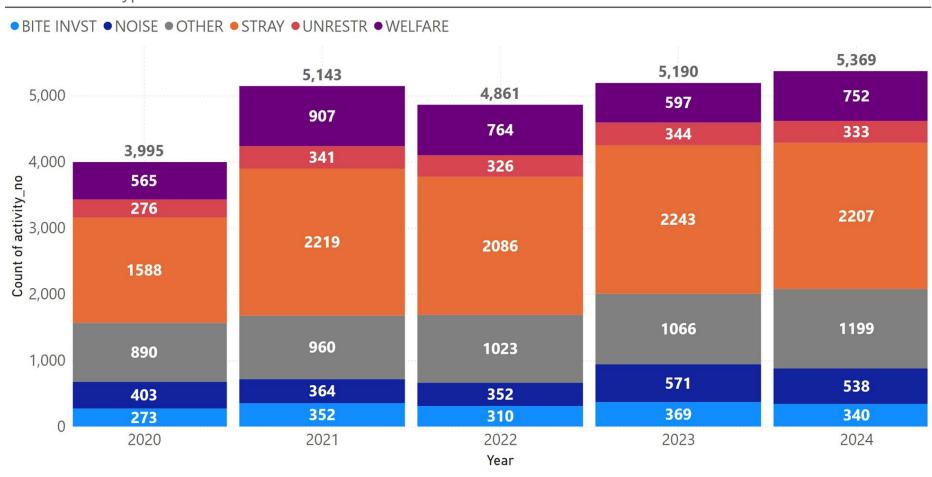


# All Field Service Calls



### All Activity Call Types - Quarter

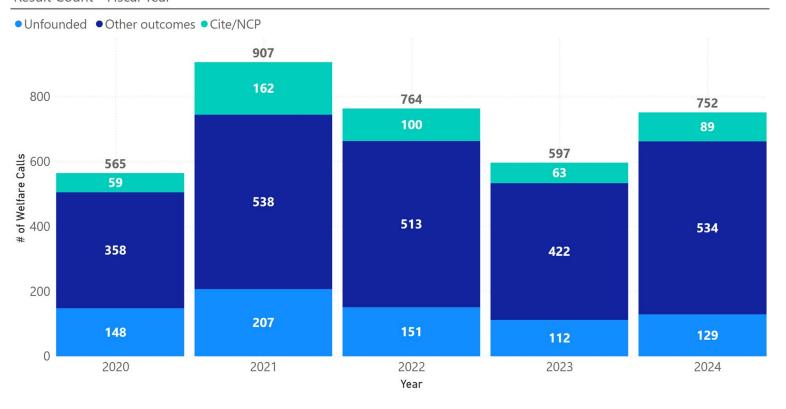
Count of Call Type - Fiscal Year



# Animal Welfare Calls & Outcomes

### All Welfare Activity Results - Quarter

Result Count - Fiscal Year



# Outreach Q4 FY 2024



		Q4 FY 24	Q4 FY 23	
	CARES Support	84	134	-
	Pet food (Seniors served)	238	234	-
	Pet food (Pets served)	552	444	
A STAN	Vaccines Given	1,142	669	
The state of the s	Pets vaccinated	594	323	

7/16/2024

# Outreach – Event Details - Q4 FY 2024



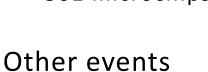
5

### Clinics

Vaccination clinics (5)

- 599 pets served
- 463 rabies vaccines administered

361 microchips implanted or registered



4


Microchip Clinics (2)

- 52 Microchips inserted Kids Career presentation (1)
  - Lincoln Park elementary
  - SPCA Kids Camp



3

- 238 Unique seniors served
- 552 Unique pets fed



# Outreach -Grants - Q4 FY 2024





### **Banfield Foundation**

\$7,500 Awarded for veterinary equipment for WCRAS Clinic



### Firehouse Subs Foundation

Applied for \$7,175 for replacement emergency response equipment



### Petco Love - Lost & found texting

Awarded \$20,000 to implement a lost and found pet texting program



## Petco Love - Equipment

Applied for funds to purchase needed veterinary equipment for the WCRAS Clinic



# Thank You!

Next Meeting October 18, 2024, 9 AM

REGIONAL ANIMAL SERVICES

7/16/2024